Navigation Tips

Tip:

Always look for the blue icons to move through the course. When you click on a blue icon - it takes you to that page.

CSS Dementia Education

Home / My courses / CSSDE / Lesson 2 - Dementia Supportive Approaches / Lesson 2 Warm-up Quiz







Tip:

When in full screen mode, remember to press esc (escape) which is at the top left hand corner of your keyboard to exit full screen mode.

Tip:

Here is the course outline of each Lesson.

Each lesson has 3 parts

warm up quiz 2) lesson and 3) post-quiz.

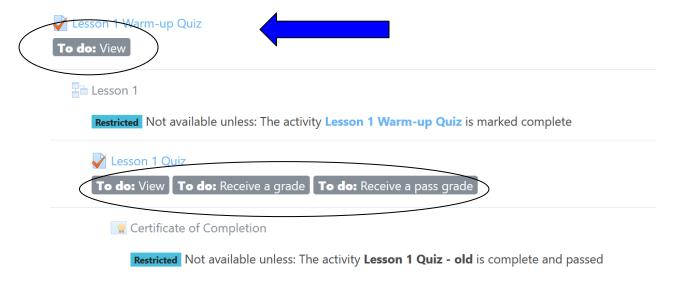
Each part must be completed in this order to move to the next lesson. Look for the blue icon to move from warm up quiz to lesson to the postquiz

Tip:

When you click the blue icon CSSDE - it takes you to the course outline and your to-do's.

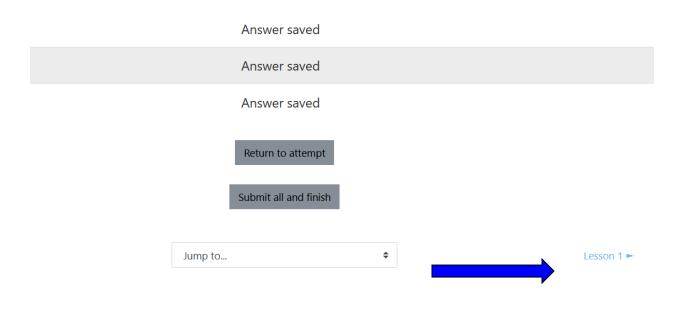
Look for "to do's".

Lesson 1 - Understanding Dementia



Tip:

After finishing pre-quiz, if you are happy with your answers, click "Submit all and finish".

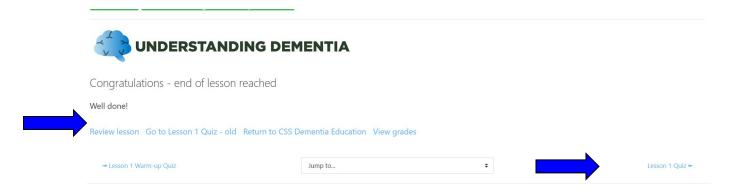


Tip:

Always look for a blue icon at the bottom of the page to go to the next section. Click "Lesson1".

Tip:

At the end of the lesson you can review the lesson, or do the Lesson 1 Quiz. Click on blue icon to either move to review the lesson or the quiz.



Tip:

Look for the blue icon. When you are finished the post-quiz, you can click on either Finish Review or proceed to Lesson 2 Warm Up Quiz.



Tip:

Jump to: when you click on the arrows you will see various options.

For example: these blue icons come up.

Lesson 1 Warm Up Quiz

Lesson 1

Lesson 1 Quiz

Lesson 2 Warm Up Quiz

Lesson 2

Lesson 2 Quiz

Click on the blue icon to move to that page.

